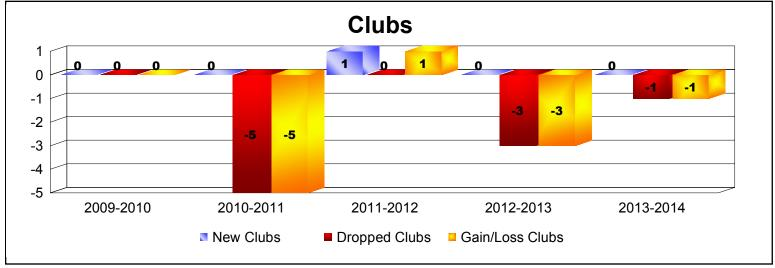
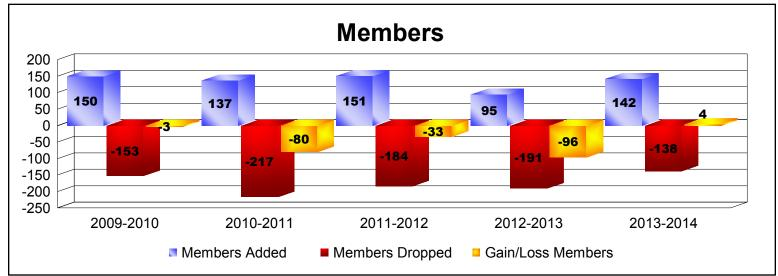
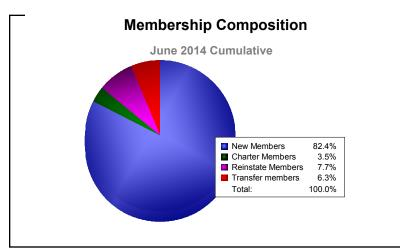
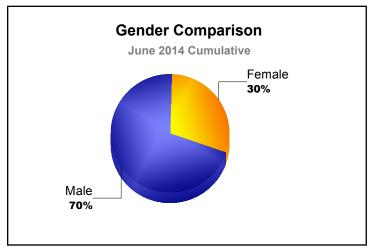
District 4 C1 As of June 2014 Cumulative

Year	New Clubs	Dropped Clubs	Gain/ Loss Clubs	New Members	Charter Members	Reinstate Members	Transfer Members	Total Member Added	Total Members Dropped	Gain/ Loss Members
2009-2010	0	0	0	132	0	12	6	150	-153	-3
2010-2011	0	-5	-5	120	0	4	13	137	-217	-80
2011-2012	1	0	1	108	22	13	8	151	-184	-33
2012-2013	0	-3	-3	79	3	9	4	95	-191	-96
2013-2014	0	-1	-1	117	5	11	9	142	-138	4
Average	0	-2	-2	111	6	10	8	135	-177	-42









MBR0065 Page 1 of 1 9/2/2014 12:28:16PM